NIV SERIES MIXING VALVES



NIV series multi-channel gradient valves feature multiple 2-way, normally-closed PTFE media isolation valves connected around a central body. This unique design provides significant reduction in internal volume with enhanced mixing capabilities. Each actuator operates independently, allowing for flow of various media to be mixed or for one media to be split into multiple streams. These multi-channel gradient mixing valves are useful for solvent selection, stream splitting, flushing, and other automated applications.

- · Individually controlled flow paths
- · Mix flow from various media
- · Split media into multiple streams





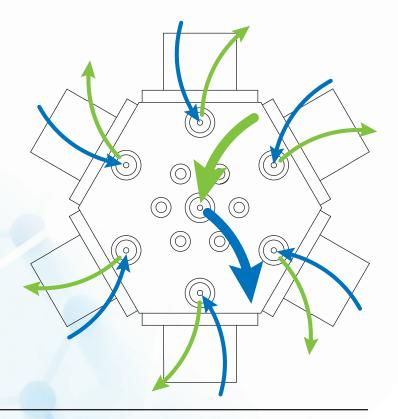




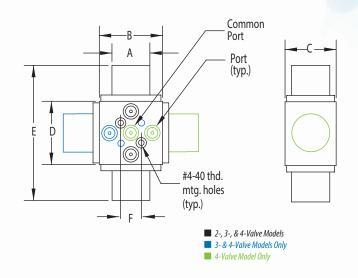


Connection	18" (45 cm) wire leads				
Flow Range	5 to 60 l/min @ 30 psig (2 bar) air				
Function	2-way normally-closed				
Material, Wetted	PTFE				
Max. Flow	60 l/min @ 30 psig (2 bar) air				
Medium	Air, water, gas, or corrosive fluids				
Mount	#4-40 (metric also available)				
Operating Temp. Range	-20 to 158°F (-29 to 70°C)				
Operating Pressure	Vac. to 30 psig (2 bar)				
Ports	1/4-28 UNF or 1/8 NPS				
Response Time	5 to 50 ms typical				
Voltage	12 to 24 VDC (additional options available)				
Wattage	1.0 to 7.2 watts				
More Details	clippard.com/link/niv-mixing				

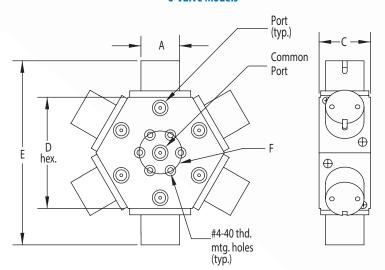
Multiple Inputs with a Common Output, or **Multiple Outputs with a Common Input**



2-, 3-, & 4-Valve Models



6-Valve Models




DIMENSIONS

Orifice	# Valves	A	В	C	D	E	F
1	2, 3, or 4	0.750" (19.1)	1.250" (31.8)	1.000" (25.4)	1.250" (31.8)	2.670" (67.8)	0.400" (10.2)
	6	0.750" (19.1)	-	1.000" (25.4)	2.165" (55.0)	3.585" (91.1)	0.800" (20.3)
2	2, 3, or 4	1.000" (25.4)	1.500" (38.1)	1.250" (31.8)	1.500" (38.1)	3.362" (85.4)	0.500" (12.7)
	6	1.000" (25.4)	-	1.250" (31.8)	2.598" (66.0)	4.460" (113.3)	1.155" (29.3)
3	2, 3, or 4	1.250" (31.8)	1.750" (44.5)	1.375" (34.9)	1.750" (44.5)	4.100" (104.1)	0.625" (15.9)
	6	1.250" (31.8)	-	1.375" (34.9)	3.031" (77.0)	5.381" (136.7)	1.250" (31.8)
4	2, 3, or 4	1.500" (38.1)	2.000" (50.8)	1.625" (41.3)	2.000" (50.8)	4.458" (113.2)	0.625" (15.9)
	6	1.500" (38.1)	-	1.625" (41.3)	3.464" (88.0)	6.013" (152.7)	1.250" (31.8)

Dimensions shown are in inches (millimeters listed in parentheses).

Visit clippard.com for more detailed 2D and 3D drawings.

ORDERING INFORMATION



Example Part Number:

NR1-2-12-G2

For more info, scan the QR code or visit clippard.com/link/niv-mixing

